Theoretical and Practical Research in Economic Fields



Winter 2012 Volume III, Issue 2(6)

Editor in Chief Laura Ungureanu Contents: Spiru Haret University, Romania Editor Inside finance constraints on the growth of Italian small Ivan Kitov and medium sized enterprises Russian Academy of Sciences, Russia Cristiana **DONATI** Second University of Naples, Italy Editorial Advisory Board 1 ...59 Giuseppe CINQUEGRANA Monal Abdel-Baki American University in Cairo, ISTAT, Italian Statistic Institute **Egypt** Domenico SARNO Madalina Constantinescu Second University of Naples, Italy Spiru Haret University, Romania Sustainability and human development: a proposal for a Jean-Paul Gaertner Ecole de Management de Strasbourg, sustainability adjusted Human Developed Index **France** ...71 José PINEDA **Shankar Gargh** United Nations Development Program (UNDP), United States Editor in Chief of Advanced in Management, India Bounded rationality and perfect rationality: psychology **Piotr Misztal** into economics Technical University of Radom, Economic 3 ...99 Daniele SCHILIRÒ Department, Poland University of Messina, Italy Russell Pittman International Technical Assistance **Economic Analysis Group Antitrust** The crisis of the European Monetary Union Division, USA 4 Peter Alfons SCHMID ...109 Rachel Price-Kreitz Catholic University Eichstätt-Ingolstadt, Germany Ecole de Management de Strasbourg, **France** Rena Ravinder A universal solution for units - invariance in data Politechnic of Namibia, Namibia envelopment analysis **Andy Stefanescu** Jin XU University of Craiova, Romania Peking University, China Laura Stefanescu Panagiotis D. ZERVOPOULOS Spiru Haret University, Romania 5 ...121

Zhenhua QIAN

Gang CHENG

Peking University, China

Peking University, China and University of Ioannina, Greece

University of Science and Technology, China

ASERS Publishing

Germany

http://www.asers.eu/asers-publishing ISSN 2068 - 7710

Hans-Jürgen Weißbach. University of

Applied Sciences - Frankfurt am Main.

Call for Papers Summer_Issue 2013

Theoretical and Practical Research in Economic Fields

Many economists today are concerned by the proliferation of journals and the concomitant labyrinth of research to be conquered in order to reach the specific information they require. To combat this tendency, **Theoretical and Practical Research in Economic Fields** has been conceived and designed outside the realm of the traditional economics journal. It consists of concise communications that provide a means of rapid and efficient dissemination of new results, models and methods in all fields of economic research.

Theoretical and Practical Research in Economic Fields publishes original articles in all branches of economics – theoretical and empirical, abstract and applied, providing wide-ranging coverage across the subject area.

Journal promotes research that aim at the unification of the theoretical-quantitative and the empirical-quantitative approach to economic problems and that are penetrated by constructive and rigorous thinking. It explores a unique range of topics from the frontier of theoretical developments in many new and important areas, to research on current and applied economic problems, to methodologically innovative, theoretical and applied studies in economics. The interaction between empirical work and economic policy is an important feature of the journal.

Theoretical and Practical Research in Economic Fields, starting with its first issue, it is indexed in RePEC, IndexCopernicus, EBSCO, ProQuest, CEEOL databases.

The primary aim of the Journal has been and remains the provision of a forum for the dissemination of a variety of international issues, empirical research and other matters of interest to researchers and practitioners in a diversity of subject areas linked to the broad theme of economic sciences.

All the papers will be first considered by the Editors for general relevance, originality and significance. If accepted for review, papers will then be subject to double blind peer review.

Invited manuscripts will be due till June 15th, 2013, and shall go through the usual, albeit somewhat expedited, refereeing process.

Deadline for submission of proposals: 15 June 2013 Expected publication date: July 2013

Website: www.asers.eu/journals/tpref/

E-mail: <u>tpref@asers.eu</u>

To prepare your paper for submission, please see full author guidelines in the following file: TPREF Full Paper Template.doc, then send it via email at tpref@asers.eu.



DOI: 10.2478/v10261-012-0008-z

THE CRISIS OF THE EUROPEAN MONETARY UNION²⁷

Peter Alfons SCHMID

Catholic University Eichstätt-Ingolstadt, Germany peter.a.schmid@kuei.de

Abstract:

The Euro Zone (EZ)'s economies are under great stress since last decade's financial crisis. Diverging interest rates, high debt burdens and sluggish growth in several member countries led to various rescue activities. Nevertheless, financial markets have still not calmed and the break-up of the EZ is discussed openly. Contrary to the popular belief I show that the Euro itself has been a success story so far but that the EZ suffers under a debt crisis and huge economic imbalances. An overhaul of the EZ's institutional framework is necessary.

Keywords: Financial crisis, euro crisis, current account imbalances, Monetary Union.

JEL Classification: E42, F34.

1. Introduction

The future of the common currency in the EZ is at risk and there is an open debate in politics and the academic world whether the European Monetary Union (EMU) can survive in its current form (Subacchi - Pickford 2012, 10). Even before its start in 1999 there were many critics that warned that the greatest experiment in monetary history is set to fail due to the violations of the required conditions established by Mundell 1961 for the functioning of a common currency area; it was even suggested that the EZ might carry political risk that was meant to be eliminated by the common currency (Feldstein 1997, 41).

Some political observers now speak of peace and war concerning the EMU and that its success is pivotal for the survival of the European integration. The former German chancellor Kohl even stated the issue of containing a potentially dangerous Germany within the EMU as a receipt for peace in Europe. Unfortunately, this rhetoric complicates or even prevents a serious debate on the current state of the EMU and its associated challenges as it is well known that the truth dies first in times of war. This article's aim is to give an unbiased summary of the status quo of the Euro and shed light into the roots of the current turmoil on financial markets. I conclude that the EMU is in deep economic crisis but that there is no currency crisis although the common currency might have been favorable to the economic imbalances within the EZ.

2. The performance of the Euro. Hard facts on its history

Most commentators and academics speak of a Euro crisis now (EEAG 2012, 8). Nevertheless there are voices that question the existence of a currency crisis. In fact, a crisis of the Euro cannot be assessed prima facie based on its performance since its birth. I follow and enrich Klodt 2011 in my argumentation.

First, the development of the Euro exchange rates does not look alarming. Compared to other major currencies the real effective exchange rate of the Euro even displays certain strength (Figure 1a). Whereas the US-Dollar, the Pound Sterling and the Japanese Yen lost value the Euro gained comparatively.

_

²⁷ A strongly shortened and older version of the paper in German can be read at www.oekonomenstimme.org.

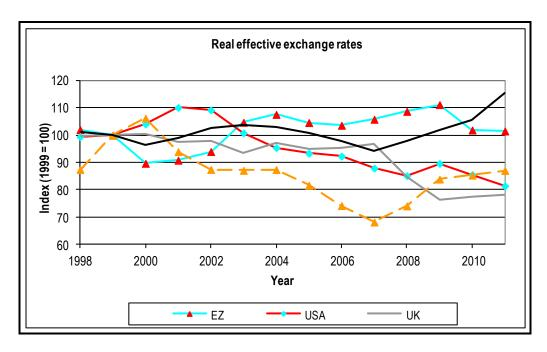


Figure 1a. Real effective exchange rates based on 41 trading partners, deflator: consumer price indices

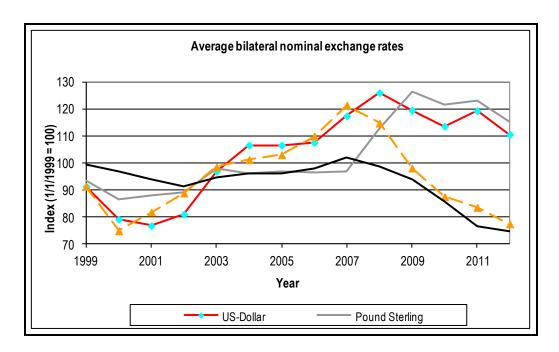


Figure 1b. Bilateral exchange rates of the Euro, forecast for 2012

Source: Eurostat.

Moreover, Figure 1b shows major fluctuations of bilateral Euro exchange rates. But these are not unusual by historical standards. The US-Dollar's exchange rate against the Deutsche Mark, for example, fluctuates much stronger around its average during the period 1971 to 1999. In addition the Euro appreciated against the US-Dollar and the Pound Sterling considerably after its decline in the first years of the currency union. The sharp loss against the Swiss Franc and the Japanese Yen only happened after the outbreak of the financial crisis and at least the Swiss Franc must be seen as a safe haven which naturally gains in turbulent times. As the Euro also gained value against major trading partners from emerging countries, e.g. +16.8% against the Chinese Yuan and

+49.4 against the Indian Rupee from 2000 to 2011, the price of the Euro in units of other currencies does not suggest a currency crisis but describes its relative strength.

Second, overall public debt in the EZ increased considerably from 72.8% in 1998 to 87.2% in 2011 (Figure 2). But it is remarkable that until the outbreak of the financial crisis a moderate decrease or stabilization of public debt was accomplished; it only increased afterwards by roughly 20 percentage points. In addition, EZ public debt is still well below the public debt in the United States and Japan that experienced debt hikes from 67.2% to 102.9% and from 183.0% to 229.8% in the time period 2007 to 2011. Thus, a global debt crisis in developed economies might describe the current situation more accurately than a currency crisis in the EZ.

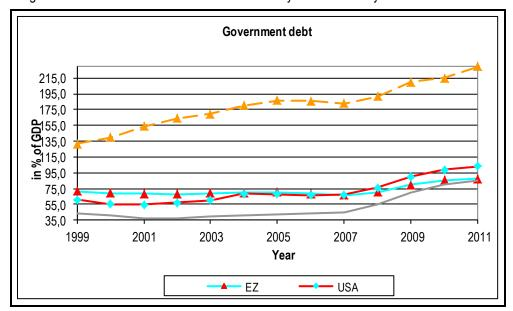


Figure 2. Public Debt in the EZ, USA, UK and Japan

Source: Eurostat, IMF.

Third, not only public debt matters, of course. In addition total debt of a country or currency area against the rest of the world must be analyzed. Therefore, current account balances (Figure 3) are shown:

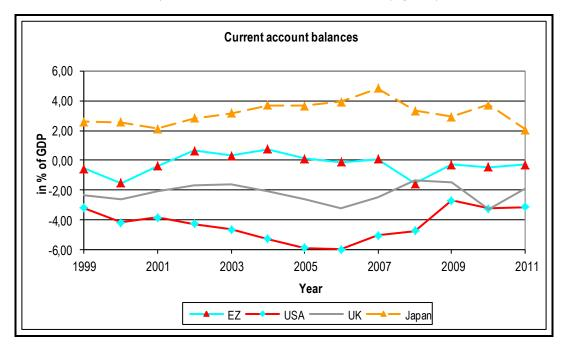


Figure 3. Current account balances in the EZ, USA, UK and Japan

Source: OECD, EC European Economic Forecast Spring 2012.

The EZ looks more or less balanced – in contrast to the United States that still shows high deficits. Since 1999 the EZ's current account balance has been oscillating around zero whereas the US current account was negative for the entire period.

Finally and fourth, the official goal price stability was accomplished in the EZ in a remarkable way. The inflation rate was and is close to its official target rate of 2 % (Figure 4). Moreover, it was more stable than in the United States and still is well below the one in the UK and the USA.

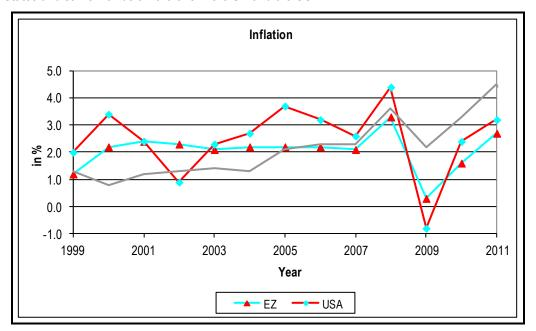


Figure 4. Inflation Rates in the EZ, USA and UK

Source: Eurostat, European Economic Forecast Spring 2012.

Thus, "although there is no generally accepted formal definition of a currency crisis" (Krugman 2000, p. 1), an overall currency crisis must be denied based on the presented hard facts. A closer look at the economic situation in the EZ, however, shows deep trouble because of its imbalances and structural problems. The Euro has not been the reason therefore but created a favorable environment for the diametric development within the EZ.

3. Financial crisis, real economic development and Imbalances within the Euro Zone

The long-term interest rate levels within the EZ narrowed considerably right before and after the start of the EMU (Figure 5) and led to real economic convergence as intended (EEAG 2012, 9).

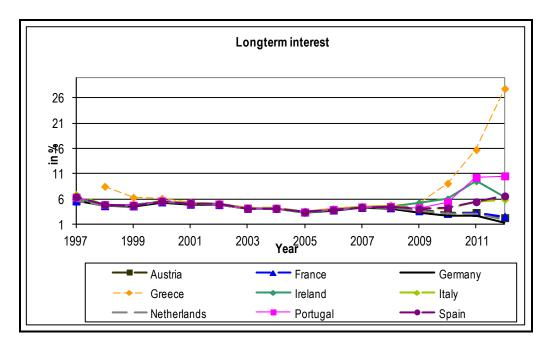


Figure 5. Long-term interest rates in the EZ, latest value: June 2012

Source: OECD

These low interest rates in Greece, Ireland, Portugal and Spain (GIPS) countries allowed the financing of credit booms. Even worse, as the savings rates in these countries decreased the credit booms were financed by private capital imports (Neubäumer 2011, p. 828). Apparently, private investors must have lost faith in the creditworthiness of these countries and the sustainability of the economic catch-up process with the outbreak of the financial crisis as interest rates diverged again. At the time of this writing the interest rate spreads reached alarming levels for some countries whereas some countries like Germany can borrow at historically low rates.

3.1 Real Economic Development within the Euro Zone

Whereas Germany formed the lower bound of economic growth in the EZ and even was labeled the sick man of Europe (The Economist 2003) other countries like Spain and Ireland were seen as primes and examples for economic success (Bergheim 2007, 3 and Sweeney 2008, p. 4). Figure 6 shows how GDP per capita converged by differing growth rate patterns within the EZ until the outbreak of the financial crisis.

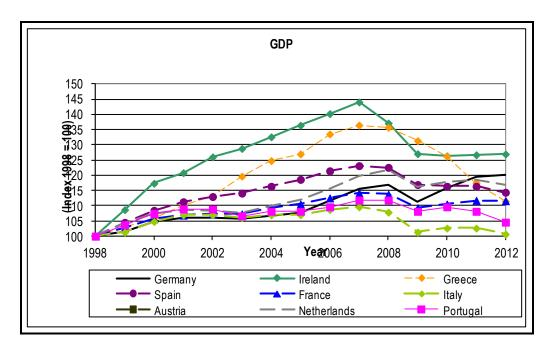


Figure 6. Development of GDP per capita in the EZ, Forecast for 2012

In its aftermath the distribution of economic growth in the EZ reversed completely. Germany, after its structural reforms in the first half of the last century and only moderate growth of unit labor costs, now leads the EZ with strong GDP growth figures. Of course, this development is also expressed in unemployment figures (Figure 7):

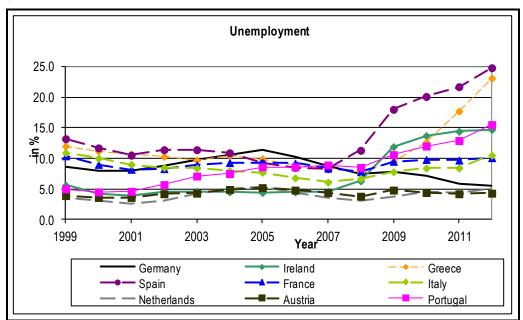


Figure 7. Unemployment Rates in the EZ, latest value: May 2012

Source: Eurostat.

Whereas there is full employment in some parts of Germany with labor scarcity for skilled industry workers, unemployment in Spain is unsustainable high, especially among the young (Bräuninger - Majowski 2011, p. 2). Although labor migration begins to improve within the EZ and let to a net inflow amounting to 280,000 into Germany (Deutsche Bundesbank 2012, p. 16) there is still a strong home bias and a long way to the kind of labor

mobility like in the United States (Shambaugh 2012, p. 13). Thus, those imbalances do not dampen themselves sufficiently endogenously so far.

3.2 Structural Problems and Imbalances within the Euro Zone

This economic heterogeneity within the EZ is summarized in Table 1 that shows the public, private and net foreign debt positions in addition to GDP growth and unemployment figures.

Table 1. Economic situation in the Euro zone

	GDP-Growth per capita (1999-2007)	GDP- Growth per capita (2008-2012)	Unemployment (05/2012)	Public Debt (2011, % of GDP)	Private Debt (2010, % of GDP)	Net Foreign Position (2011, % of GDP)
Austria	20,5%	1,1%	4,3%	72,2%	165,7%	-3,4%
Belgium	18,0%	-1,8%	7,1%	98,0%	232,3%	57,8%
Finland	33,5%	-4,0%	7,6%	48,6%	182,8%	16,0%
Germany	15,5%	4,1%	5,5%	81,2%	127,2%	36,1%
Luxembourg	38,9%	-8,6%	5,4%	18,2%	253,9%	85,1%
Netherlands	19,9%	-2,6%	5,1%	65,2%	225,3%	41,3%
France	14,2%	-2,2%	10,1%	85,8%	159,8%	-15,9%
Italy	9,6%	-8,2%	10,5%	120,1%	126,4%	-20,6%
Spain	23,2%	-7,1%	24,8%	68,5%	226,6%	-91,6%
Greece	36,5%	-18,3%	23,1%	165,3%	125,2%	-79,5%
Ireland	44,1%	-11,9%	14,7%	108,2%	341,3%	-97,6%
Portugal	11,9%	-6,5%	15,5%	107,8%	250,2%	-102,7%
Cyprus	23,9%	-8,8%	10,7%	71,6%	278,1%	-80,7%
Estonia	90,4%	-7,6%	10,1%	6,0%	176,7%	-57,7%
Malta	7,6%28	3,9%	6,1%	72,0%	212,0%	5,7%
Slovakia	54,6%	10,1%	13,7%	43,3%	69,0%	-64,5%
Slovenia	46,4%	-6,5%	8,2%	47,6%	128,8%	-41,8%

Source: Eurostat.

Besides the differences in growth rate patterns the debt positions are worrying. Nine out of 17 countries show combined debt levels over 250 % and seven countries have a net foreign position below -50 % of GDP. Especially the countries that already receive international help are among both groups, a fact emphasizing the uncertainty or doubts about near economic revival. Only Italy with its low private debt, a combined relative debt level comparable to the French one and its relatively high net foreign position looks promising. The development of relative debt levels over time is displayed in Figures 8 and 9:

_

²⁸ For Malta accumulated growth for 2001-2007 is displayed.

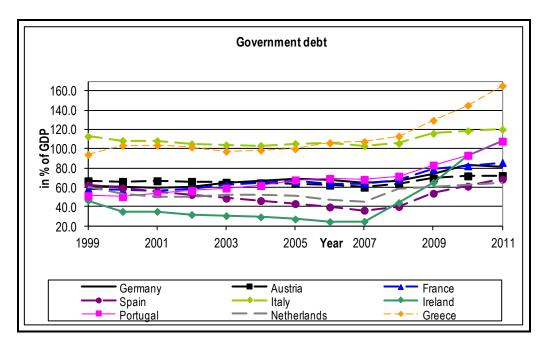


Figure 8. Public debt levels within the EZ

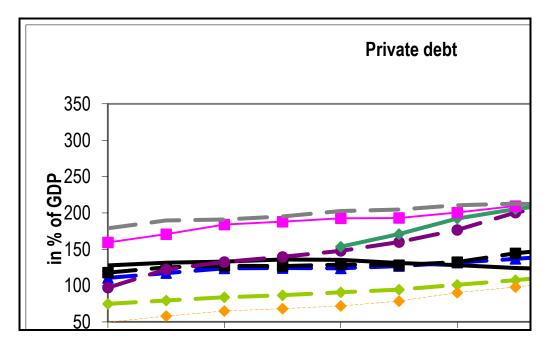


Figure 9. Private debt levels within the EZ

Source: Eurostat.

Stimulated by low long-term interest rates and accompanying fiscal incentives and investment booms Spain and Ireland could reduce their public debt levels considerably before the outbreak of the financial crisis. Even Greece, Italy and Portugal were successful in reducing or stabilizing their public debt levels. Private debt, however, already has increased steadily before and now poses severe problems on the banking sector and hinders private consumption and thus a fast economic turn-around. Moreover, a large part of this debt is foreignheld (Figure 10):

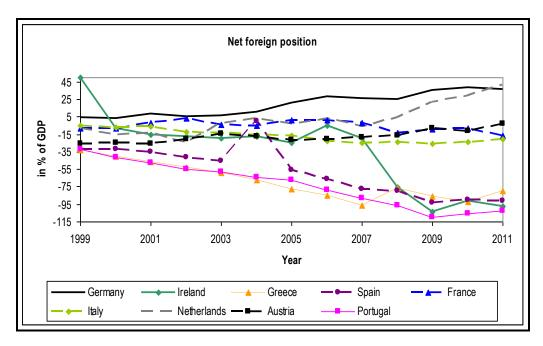


Figure 10. Net foreign position in the EZ

Again, the GIPS countries have the highest foreign indebtedness, close or even over 100 % of GDP. Whereas the decline of Greece, Portugal and Spain was steadily, Ireland's foreign debt only surged with the outbreak of the financial crisis.

The development of the net foreign position can be interpreted by current account deficits that were financed by private capital inflows (Mayer *et al.* 2011, p. 32). It becomes apparent that the balanced current account of the EZ as a whole is bought by huge imbalances within. On the one hand there are Germany, Austria and the Netherlands with their strong and competitive export industries and on the other hand there are the GIPS countries (Thompson 2011). Obviously these imbalances cannot continue indefinitely as "no country can go on forever covering by new lending a chronic surplus on current account without eventually forcing a default from the other parties." (Keynes 1946, p. 184).

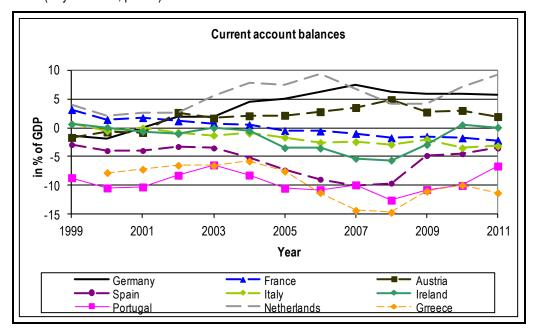


Figure 11. Current account development in the EZ

Source: OECD, EC European Economic Forecast Spring 2012.

As a result the EMU economy is widely imbalanced and in deep economic crisis (Milbradt 2011, 39). Unfortunately, the economic catch-up process in the GIPS countries before the outbreak of the financial crisis was not lasting, but financed to a large part consumption and real estate booms (Neubäumer 2011, 828). Moreover, the unit labor cost rose considerably and necessary structural reforms were postponed leading to a further loss of competitiveness, sclerotic labor markets and low competition on goods markets (Barkbu *et al.* 2012, 20); although Italy did not experience this unsustainable economic boom it also suffers under the loss of its competitiveness.

4. The crisis of the European Monetary Union and stabilization activities

The common currency is not the reason for the economic imbalances and loss of competitiveness in Southern and peripheral countries. Artificially low interest rates led to the unsustainable booming years and the take-over of large combined and foreign-financed private and public debt levels. The common monetary policy, however, nourished these imbalances by too low interest rates (Neubäumer 2011, p. 828). With the outbreak of the financial crisis these imbalances became clear, the housing bubbles in Ireland, Portugal and Spain burst and private capital flows reversed their direction and even capital flight occurs leading to an amplification of economic recession.

Consequently, stabilization and rescue activities have been determined upon and implemented. As an immediate first-aid the ECB established three strands of rescue activities. First, the key interest rate for the main refinancing operations was reduced from 4.25% in July 2008 to 0.75 % since July 2012. Moreover, the minimum rate tender was changed to a fixed rate tender system with full allotment and the minimum requirements for collaterals were reduced substantially. Second, the Securities Markets Program (SMP) was established according to which the ECB currently holds government bonds of countries under financial stress for 214 billion EUR (Europäische Zentralbank 2012, S. 48). At the time of this writing a new program was decided upon according to which the ECB intervenes on the secondary market in favor of countries that applied for fiscal help under the rescue umbrellas EFSF or ESM and thus commit themselves to economic reform. Third, it allowed the build-up of huge TARGET2 balances. Until the outbreak of the financial crisis this balances were of minor magnitude, oscillated around zero and thus did not play any role. Since then they substituted private capital flows for the financing of current account deficits (Homburg 2011, 48). In June 2012 the major creditor countries Germany, Finland and the Netherlands augmented a combined surplus of 924 billion Euro whereas the GIPS countries' and Italy's combined deficit amounted to 965 billion Euro (Schubert 2012, 1). The build-up of TARGET 2 deficits is very favorable as they have no maturity and only carry the key refinancing interest and thus are much cheaper than private capital. They can be interpreted as debt financing of current account deficits and capital flight (Mayer et al. 2011), thus express the economic imbalances and dangerously postpone the necessary adjustment processes (Sinn 2012). Summarizing, the ECB's policies stabilized the economic framework in times when immediate reactions were necessary and thus prevented a crisis escalation (Neubäumer 2011, p. 830). But they cannot go on forever and risk perpetuating economic imbalances and the build-up of new sources of financial risk.

The fiscal policy response is established in IMF programs, bilateral credits like in the case of Ireland and Cyprus, the two rescue packages for Greece and the institutionalization of the so-called rescue umbrellas EFSM, the non-permanent EFSF and finally the permanent ESM. Under the EFSM the European Union acts as borrower and on-lends the proceeds to the beneficiaries up to 60 billion Euros. The EFSF is a legal entity on its own, is scheduled until July 2013 and has a lending capacity of 440 billion Euros. The ESM as a separate legal entity with a lending capacity of up to 500 billion Euros is meant to begin to exist at the time of this writing. It will act as a permanent mechanism to restore economic stability in single member countries hit by asymmetric shocks. The resulting fiscal transfers between member countries are favorable for the functioning of a common currency area (Kenen, 1969). Its importance must even be stressed as the EZ lacks a fiscal unity like the United States where the federal tax and welfare system works as an automatic stabilizer (The Economist, 2011). Moreover, the often stated critic that the rescue umbrellas prevent an efficient capital allocation (Sinn 2011, p. 7) must be questioned in light of spill-over effects and contagion risk (Boysen-Hogreve, 2011, p. 7).

Besides these immediate rescue activities it is necessary to prevent moral hazard strategies. Thus, closer political union and strict rules associated with fiscal aid must be implemented. The requirement of structural economic reforms is necessary and a partial sovereignty loss inevitable. Moreover, it must not be forgotten that only the financial crisis unveiled the economic imbalances in the EMU and excessive lending produced the underlying credit bubbles which are the crisis's root. The banking industry must be stabilized through higher equity ratios, stricter regulation and eventually a revival of the dual banking system. In addition, traditional

monetary policy with its focus on consumer price stability and the accompanying anti-cyclical monetary policy must be rethought as asset price stability plays an important role for overall financial stability. New concepts in form of macro prudential regulation as a supplement to traditional policy might be the right remedy (Hansen *et al.* 2010).

Conclusion

Consequently, it is apparent that the EZ faces great economic challenges that might have been favored but were not caused by the common currency. Even more important the common currency system stabilized the economic situation and thus must be seen positively (Neubäumer, 2011, p. 832). Although the exit of single countries out of the EZ is discussed as an alternative it has to be doubted heavily whether this option is the one to be taken in light of the immense economic cost (Deo *et al.* 2011, p. 1).

Consequently, the various (immediate) rescue activities have been necessary and correct. Their mid- and long-term success, however, is dependent on the economic reforms implemented within the EZ, the willingness to reduce the debt levels and institutional reforms necessary for preventing moral hazard behavior of single countries. In the fifth year after the outbreak of the financial crisis it is also important to modify the rescue activities, especially the monetary ones, in order to prevent further cementation of the underlying forces of the economic imbalances.

Structural economic reform might lead to higher competitiveness and economic expansion in the coming years. In addition, an accompanying overhaul of the financial system could lead to greater financial stability and a reduction of the risk of future financial crisis and thus the EMU's current crisis must be seen as a chance for positive mid- and long-term welfare effects.

References

- [1] Barkbu, B., Rahman, J., and Valdés, R. et al. 2012. Fostering Growth in Europe Now. *IMF Staff Discussion Note* 06/18/2012.
- [2] Bergheim, S. 2007. Spain 2020 the success story continues. DB Research Current Issues 09/11/2007.
- [3] Bräuninger, D., and Majowski, C. 2011. Labor mobility in the euro area. *DB Research EU Monitor* 85 09/20/2011.
- [4] Boysen-Hogrefe, Jens. 2011. Für einen Schuldenschnitt und gegen den Rettungsschirm? Argumente auf dem Prüfstand. *Kiel Policy Brief* 29.
- [5] Deo, S., Donovan, P., and Hatheway, L. 2011. Euro break-up: the consequences. *UBS Investment Research* 09/06/2011.
- [6] Deutsche Bundesbank, 2012. Monatsbericht Juni 2012. Deutsche Bundesbank.
- [7] The Economist. 2003. Sick man walking: Germany needs a lot more reforms than those in this week's modest deal. *The Economist*: http://www.economist.com/node/2304703.
- [8] EEAG. 2012. The EEAG Report on the European Economy. CESifo.
- [9] Europäische Zentralbank. 2012. *Monatsbericht Juni 2012*. Europäische Zentralbank.
- [10] Feldstein, M. 1997. The Political Economy of the European Economic and Monetary Union: Political Sources of an Economic Liability. *Journal of Economic Perspectives* 11(4): 23-42.
- [11] Hanson, S., Kashyap, A.K., and Stein, J. 2010. A Macroprudential Approach to Financial Regulation. *Paper prepared for the Journal of Economic Perspectives*.
- [12] Homburg, S. 2012. Anmerkungen zum Target2-Streit. ifo Schnelldienst 16/2011: 46-50.
- [13] Kenen, P.B. 1969. *The Theory of Optimum Currency Areas: An eclectic view* in: Mundell, R. A. and Alexander K. Swoboda (Eds.), *Monetary Problems of the International Economy*, University of Chicago Press: 41–60.
- [14] Keynes, J.M. 1946. The Balance of Payments of the United States. *The Economic Journal* 56(222): 172-187.
- [15] Krugman, P.R. 2000. Currency Crisis. The University of Chicago Press.

- [16] Klodt, H. 2011. Ist die Währungsunion zu retten? Für einen anreizeffizienten Krisenmechanismus. *Kiel Working Paper* 1690.
- [17] Mayer, T., Möbert, J., and Weistroffer, C. 2011. Makroökonomische Ungleichgewichte in der EWU und das Eurosystem. *ifo Schnelldienst* 16/2011: 31-38.
- [18] Milbradt, G. 2011. Die EZB auf der schiefen Bahn: Target-Salden und Eurokrise. *ifo Schnelldienst* 16/2011: 39-45.
- [19] Mundell, R.A. 1961. A Theory of Optimum Currency Areas. The American Economic Review 51 (4): 657-665.
- [20] Neubäumer, R. 2011. Eurokrise: Keine Staastsschuldenkrise, sondern Folge der Finanzkrise. *Wirtschaftsdienst* 91(12): 827-833.
- [21] Schubert, M. 2012. Economics aktuell: Bundesbank: Target2-Saldo sinkt leicht auf 727 Mrd. Euro. *Commerzbank Economic Research* 08/07/2012.
- [22] Shambaugh, J.C. 2012. The Euro's Three Crises. BPEA Paper 03/12/2012.
- [23] Sinn, H.-W. 2011. Die europäische Zahlungsbilanzkrise: Eine Einführung. ifo Schnelldienst 16/2011: 3-8.
- [24] Sinn, H.-W. 2012. Die Target-Kredite der Deutschen Bundesbank. *ifo Schnelldienst* 65: Special Edition March 2012.
- [25] Subacchi, P., and Pickford, S. 2012. Broken Forever? Addressing Europe's Multiple Crises. *Chatham House Briefing Paper* 03/27/2012.
- [26] Sweeney, P. 2008. Ireland's Economic Success: Reasons and Lessons. Dunedin.
- [27] Thompson, D. 2011. Fiscal Union Cannot Save the Euro. *The Atlantic*: http://www.theatlantic.com/business/archive/2011/11/fiscal-union-cannot-save-the-euro/249093/.
- *** The Economist. 2011. Greek Americans: Which American states enjoy the biggest fiscal transfers? *The Economist*: http://www.economist.com/node/21524887.

ASERS Publishing **ASERS** ASERS Publishing

Web: www.asers.eu
URL: http://www.asers.eu/asers-publishing
ISSN 2068 – 7710